SPECIFICATIONS

RANGE	0 to 999 ppm
RESOLUTION	1 ppm
ACCURACY (@20°C)	±10 ppm
TYPICAL EMC DEVIATION	±1% Full Scale
TEMPERATURE COMPENSATION	Automatic from 5 to 50°C
ENVIRONMENT	5 to 50°C 95 % RH max.
BATTERY TYPE	4 x 1.5V alkaline
BATTERY LIFE	approximately 300 hours of use
DIMENSIONS	150 x 30 x 24 mm
WEIGHT	85 g

OPTIONAL ACCESSORIES

MA9300	1.5V battery (10 pcs.)
MA9701	Calibration Screwdrivers (20 pcs)
M10080B	Calibration 20 mL sachet 800 ppm solution (25 pcs.)

Milwaukee Instruments reserves the right to make improvements in design, construction and appearance of its products without advance notice.

CFRTIFICATION

Milwaukee Instruments conform to the CE European Directives.

Directives.

Disposal of Electrical & Electronic Equipment. Do

not treat this product as household waste. Hand it over to the appropriate collection point for the recycling of electrical and electronic equipment.

CE

RoHS

compliant

Disposal of waste batteries. This product contains batteries. Do not dispose of them with other household waste. Hand them over to the appropriate collection point for recycling.

Please note: proper product and

Please note: proper product and battery disposal prevents potential negative consequences for human health and the environment. For detailed information, contact your local household waste disposal service or go to www.milwaukeeinstruments.com (USA & CAN) or www.milwaukeeinst.com.

WARRANTY

This instrument is warranted against defects in materials and manufacturing for a period of 2 years from the date of purchase. Probe is warranted for 6 months. This warranty is limited to repair or free of charge replacement if the instrument cannot be repaired. Damage due to accidents, misuse, tampering or lack of prescribed maintenance is not covered by warranty. If service is required, contact your local Milwaukee Instruments Technical Service, If the repair is not covered by the warranty, you will be notified of the charges incurred. When shipping any meter, make sure it is properly packaged for complete protection.

SATISFACTION GUARANTEED


USER MANUAL

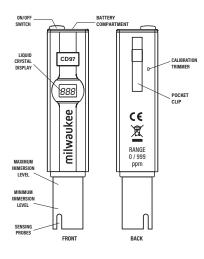
CD97 Hi-Tech TDS Meter with ATC



milwaukeeinstruments.com (USA & CAN)

milwaukeeinst.com

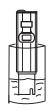




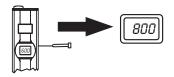
- Stir gently and wait until the display stabilizes. CD97 compensates for the temperature variance automatically.
- Read the value on the display.

CALIBRATION

- The calibration procedure is very simple and fast.
- Immerse the tester up to the maximum level into the appropriate optional Calibration Solution M10080B correspondig to 800 ppm.



- · Allow the reading to stabilize.
- By turning the calibration trimmer with a small screwdriver adjust the reading to match the solution value of 800 ppm (normally to the value at 25°C).



• Calibration is now complete.



· Remove the protective cap.



 Turn the meter on with the ON/OFF switch located on the top.

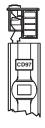


Immerse into solution up to the maximum immersion level.



BATTERY REPLACEMENT

When the **CD97** cannot be switched on or the display fades, pull out the battery compartment and replace all four 1.5V batteries, paying attention to their polarity. Batteries should only be replaced in a non-hazardous area using the battery types specified in this instruction manual.



RECOMMENDATION

Before using this product, make sure that it is entirely suitable for the environment in which they are used. Operation of these instruments in residential areas could cause unacceptable interferences to radio and T.V. equipment. The pins at the end of the sensor are sensitive to electrostatic discharges. Avoid touching this metal band at all times. During operation of instruments ESD wrist straps should be worn to avoid possible damage to the sensor by electrostatic discharge. Any variation introduced by the user to the supplied equipment may degrade the instrument EMC performance. To avoid electrical shock, do not use the instrument when voltage at the measurement surface exceed 24VAC or 60VDC. To avoid damages or burns, do not perform any measurement in microwave ovens.